

stoneandsteel

Your vision seen through mirrors.

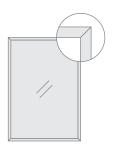
Stone and Steel mirrors are available in a wide assortment of standard and custom finishes and sizes. Select from multiple edge, etching and lighting options to match the look and feel of your design.

Framed Mirrors

Select framed mirrors in multiple materials and finishes to compliment your design.

STANDARD	18" x 24"
SIZES	18" x 30"
	18" x 36"
	24" x 36"
	40" x 54"

Large profile sizes available.



Stainless Steel Channel

Available finishes:


- · Brushed stainless
- · Polished stainless



Wood Frame

Available finishes:

- · Oak, cherry, walnut
- · Custom match colors



Aluminum Channel

Available finishes:

- PMS paint
- PMS powder coat

Non-framed Mirrors

Non-framed mirrors offer a sleek, more contemporary look. Customize with edge and etching.

STANDARD SIZES	18" x 24"
	18" x 30"
	18" x 36"
	24" x 36"
	40" x 54"

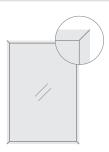
Large profile sizes available.



Squared Edge

Available edge finishes:

- Polished edge
- · Rounded edge



Edged Edge

Available edge finishes:

- Penciled
- · Standard 1" bevel
- · Custom bevel



Etched Edge

Available etching:

- Standard 2" etch
- Custom etch

Lighted Mirrors

Adding lights can brighten your space. Let us customize a design for you or produce one of yours.

STANDARD SIZES	18" x 24"
	18" x 30"
	18" x 36"
	24" x 36"

Large profile sizes available.



2 Edge Strips Sidelit



Frosted Rectangular Edges Sidelit

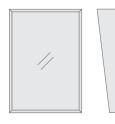


Frosted or Plain Edge Backlit

ADA and Safety Mirrors

Meet compliances with any of these ADA or safety mirror options. Available in standard sizes below.

STANDARD SIZES	18" x 24"
	18" x 30"
	18" x 36"
	24" x 36"



ADA Non-adjustable Tilt
Stainless steel fixed tilt

Stainless steel fixed tilt framed mirror



ADA Adjustable-tilt

Stainless steel adjustable-tilt mirror



Safety

Snap edge, continuous frame and taped backing prevent shattering

Contact your Stone and Steel rep for your custom projects.